



# Fin Volution Group Investor Presentation

May 2023

## **Disclaimer**



This presentation has been prepared by FinVolution Group (the "Company") pursuant to Section 5(d) of the U.S. Securities Act of 1933, as amended (the "Securities Act") solely for informational purposes and is not an offer to buy or sell or a solicitation of an offer to buy or sell any security or instrument or to participate in any investment activity or trading strategy, nor may it or any part of it form the basis of or be relied on in connection with any contract or commitment whatsoever, in the United States or anywhere else. This presentation does not constitute legal, regulatory, accounting or tax advice to you, we recommend that you seek independent third party legal, regulatory, accounting and tax advice regarding the contents of this document.

By viewing this presentation or participating in this meeting, you acknowledge and agree that (i) the information contained in this presentation is intended for the recipient of this information only and shall not be disclosed, reproduced or distributed in any way to anyone else, (ii) no part of this presentation or any other materials provided in connection herewith may be photographed, copied, retained, taken away, reproduced or redistributed following this presentation or meeting, and (iii) all participants must return this presentation and all other materials used during this presentation or meeting to the Company at the completion of the presentation or meeting. By viewing, accessing or participating in this meeting, you agree to be bound by the foregoing limitations. Any failure to comply with these restrictions may constitute a violation of applicable securities laws. The distribution of any information herein in other jurisdictions may be restricted by law and persons into whose possession this information comes should inform themselves about, and observe, any such restrictions.

This presentation has been prepared solely for use at this meeting. The information herein is subject to change without notice and its accuracy is not guaranteed. Nothing contained in this presentation shall be relied upon as a promise or representation as to the past or future performance of the Company. Past performance does not guarantee or predict future performance. This presentation shall neither be deemed an indication of the state of affairs of the Company nor constitute an indication that there has been no change in the business affairs of the Company since the date hereof or since the dates as of which information is given herein. This presentation also does not contain all relevant information relating to the Company or its securities, particularly with respect to the risks and special considerations involved with an investment in the securities of the Company, and these materials are qualified in their entirety by reference to the detailed information appearing in the Company's filings with the U.S. Securities and Exchange Commission.


Certain of the information included herein was obtained from various sources, including third parties, and has not been independently verified by the Company or any underwriters. By viewing or accessing the information contained in this presentation, you hereby acknowledge and agree that neither the Company, nor any of the affiliates, advisers and representatives of the Company accept any responsibility for, or makes any representation or warranty, expressed or implied, with respect to, the

truth, accuracy, fairness, completeness or reasonableness of the information contained in, and omissions from, this presentation and that neither the Company nor any of its affiliates, advisers, representatives accept any liability whatsoever for any loss howsoever arising from any information presented or contained in this presentation.

Statistical and other information relating to the general economy and the industry in which the Company is engaged contained in this presentation material has been compiled from various publicly available official or unofficial sources. The Company or any of its affiliates, advisors or representatives has not independently verified market, industry and product testing data provided by other third-party sources. These data involve a number of assumptions and limitations, and you are cautioned not to give undue weight to such information and estimates.

This presentation also contains non-GAAP financial measures (including non-GAAP adjusted operating income and non-GAAP adjusted operating margin), which are provided as additional information to help you compare business trends among different reporting periods on a consistent basis and to enhance your overall understanding of the historical and current financial performance of the Company's operations. These non-GAAP financial measures should be considered in addition to results prepared in accordance with the U.S. GAAP, but should not be considered a substitute for or superior to the Company's U.S. GAAP results. In addition, the Company's calculation of these non-GAAP financial measures may be different from the calculation used by other companies, and therefore comparability may be limited.

This presentation contains certain forward-looking statements, including statements related to industry developments and the Company's future financial or business performance, strategies or expectations. These statements constitute "forward-looking" statements within the meaning of Section 21E of the Securities Exchange Act of 1934, as amended, and as defined in the U.S. Private Securities Litigation Reform Act of 1995. These statements can be identified by the fact that they do not relate strictly to historical or current facts. Forward-looking statements often include words such as "anticipates," "estimates," "expects," "projects," "intends," "plans," "believes" and words and terms of similar substance in connection with discussions of future performance. Such forward-looking statements are not guarantees of future performance and involve risks and uncertainties, and actual results may differ materially from those in the forward-looking statements as a result of various factors and assumptions, many of which are beyond the Company's control. Neither the Company nor any of its affiliates, advisors, representatives has any obligation to, nor do any of them undertake to, revise or update the forward-looking statements contained in this presentation to reflect future events or circumstances.

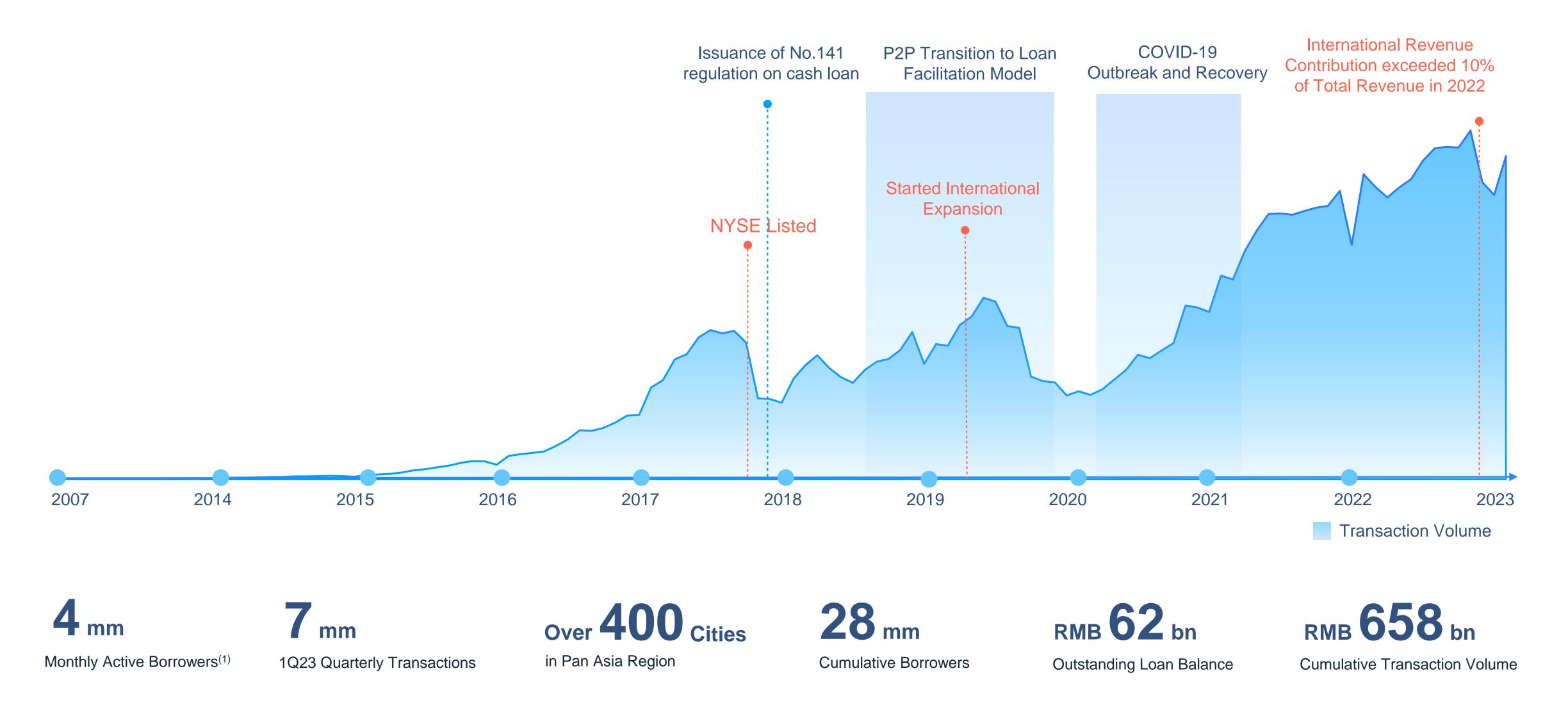


**Our Mission** 

We Are a Leading Fintech Platform Leveraging
Innovative Technology to Make Financial Services Better

## Pioneer Fintech Platform in Pan-Asia Markets through Economic Cycles

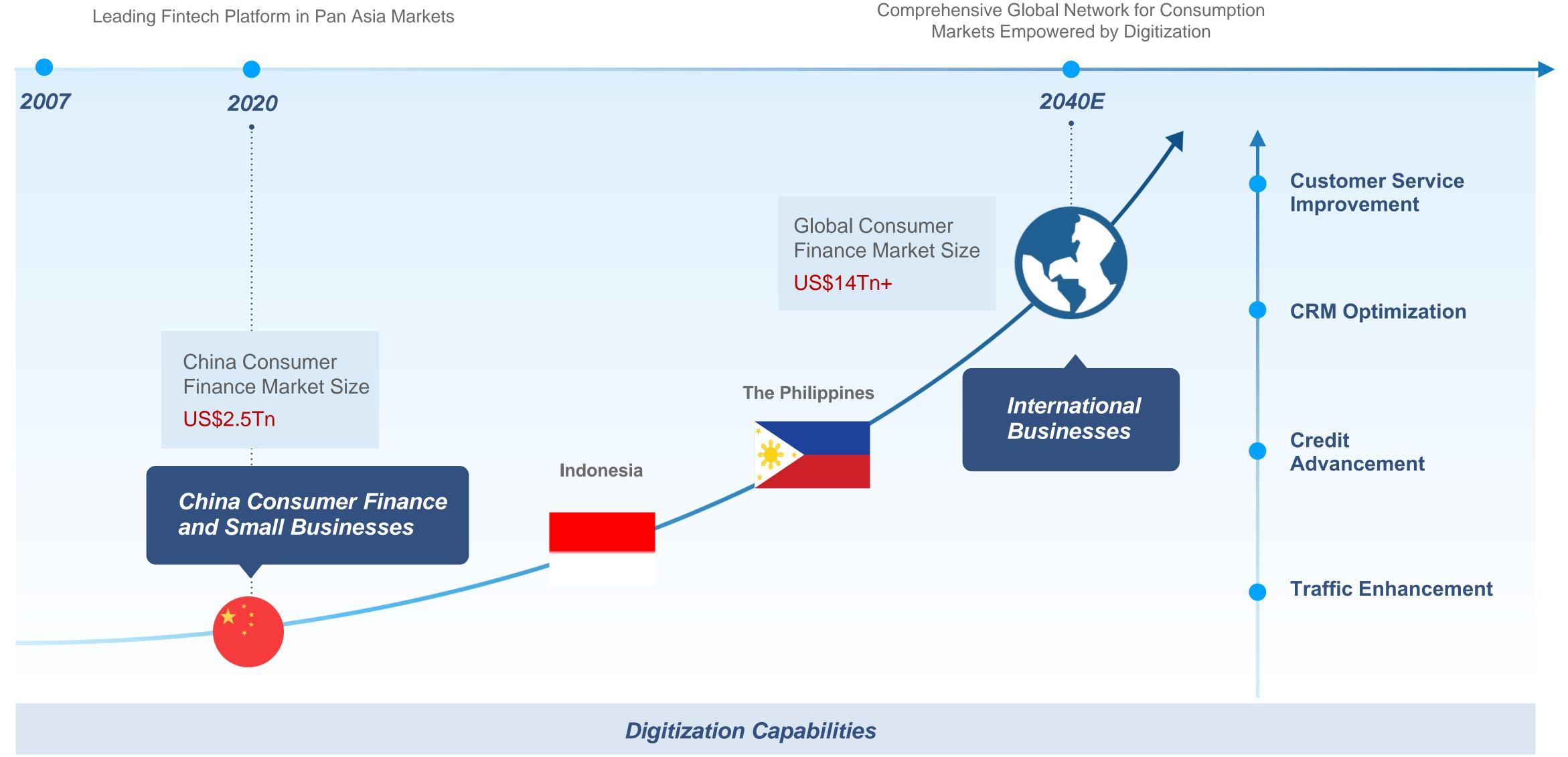




<sup>(1)</sup> Represents number of borrowers with outstanding loan balance, excluding those whose loans are long overdue at the end of each period.

## We Are Developing Network for Consumption Markets Driven by Digitization





## We Connect Customers through Various Products in Pan-Asia Markets





### **PPDAI Platform**



Consumer Installment

Value proposition

**Product** 

Installment





**Small Business Gateway** 



Installment for Small Business Owners

Operational funds + Credit



### **KOO Virtual Credit at POS**



**KOO Hua Card** 

Payment + Credit

### **Asean Market**

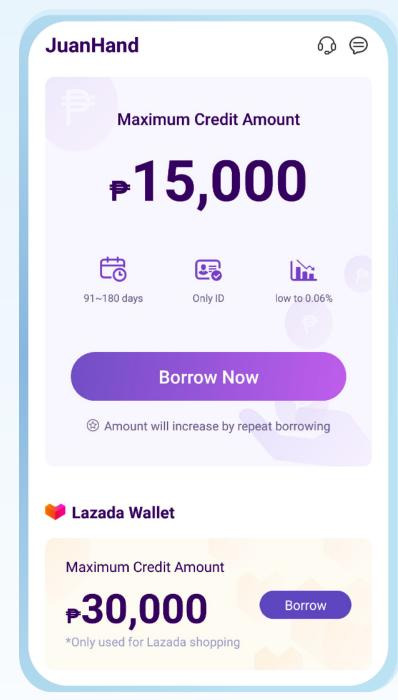




### Indonesia APP AdaKami





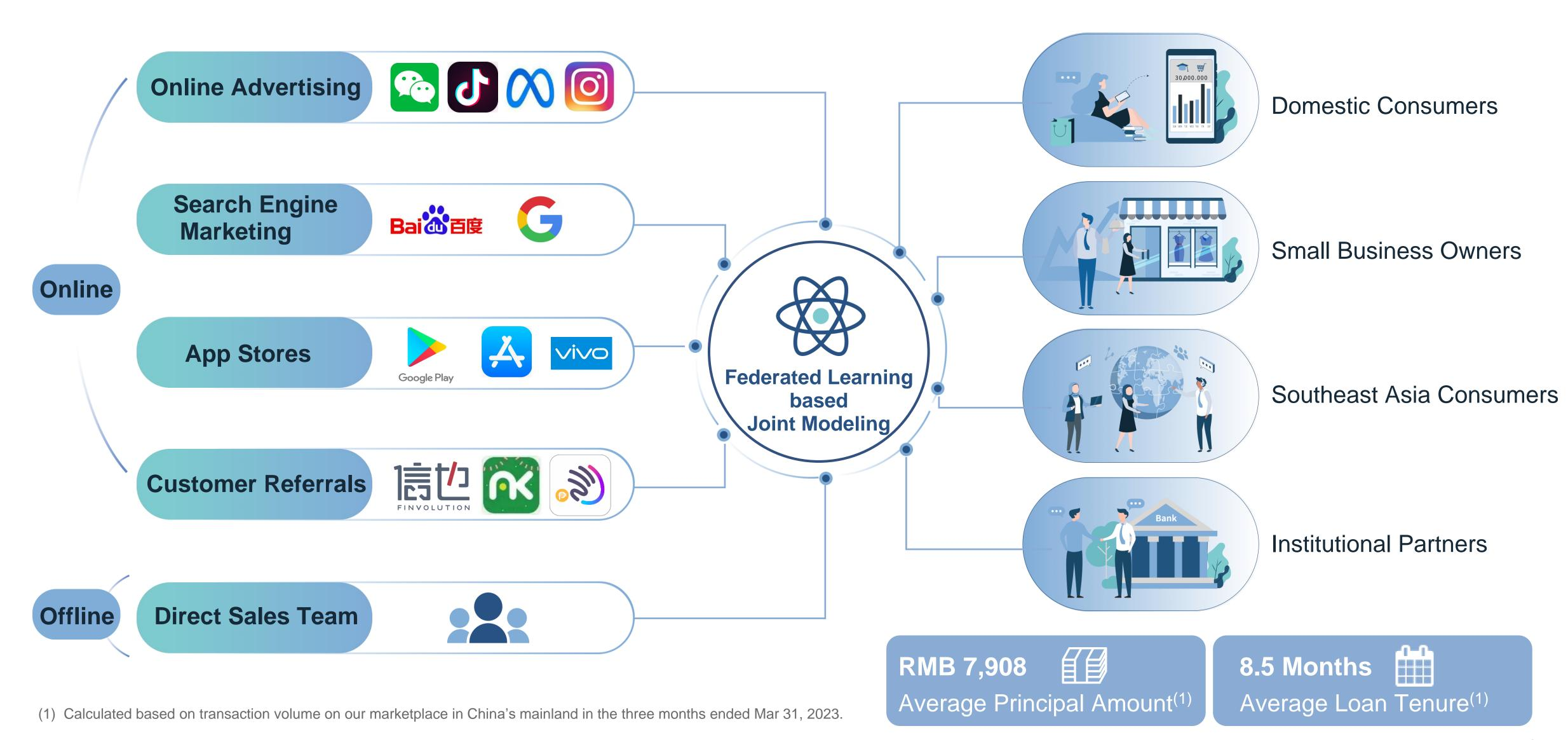




Consumption+Installment

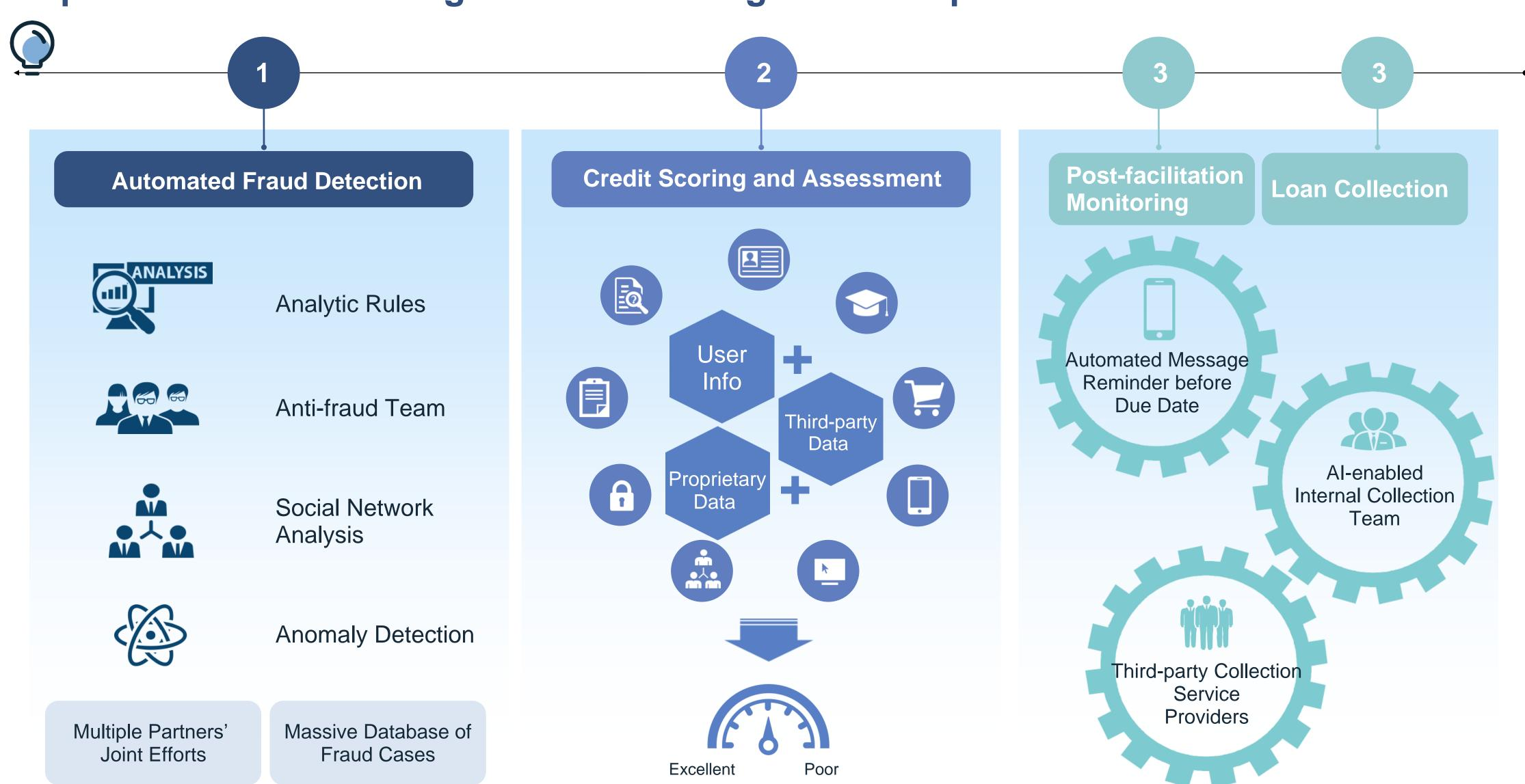
## Consumer Acquisition through Diversified Channels





## Sophisticated Risk Management Technologies and Capabilities





II, II, III, ...VII, VII <sup>(1)</sup>

<sup>(1)</sup> Loan applicants with credit rating of VIII will be rejected.

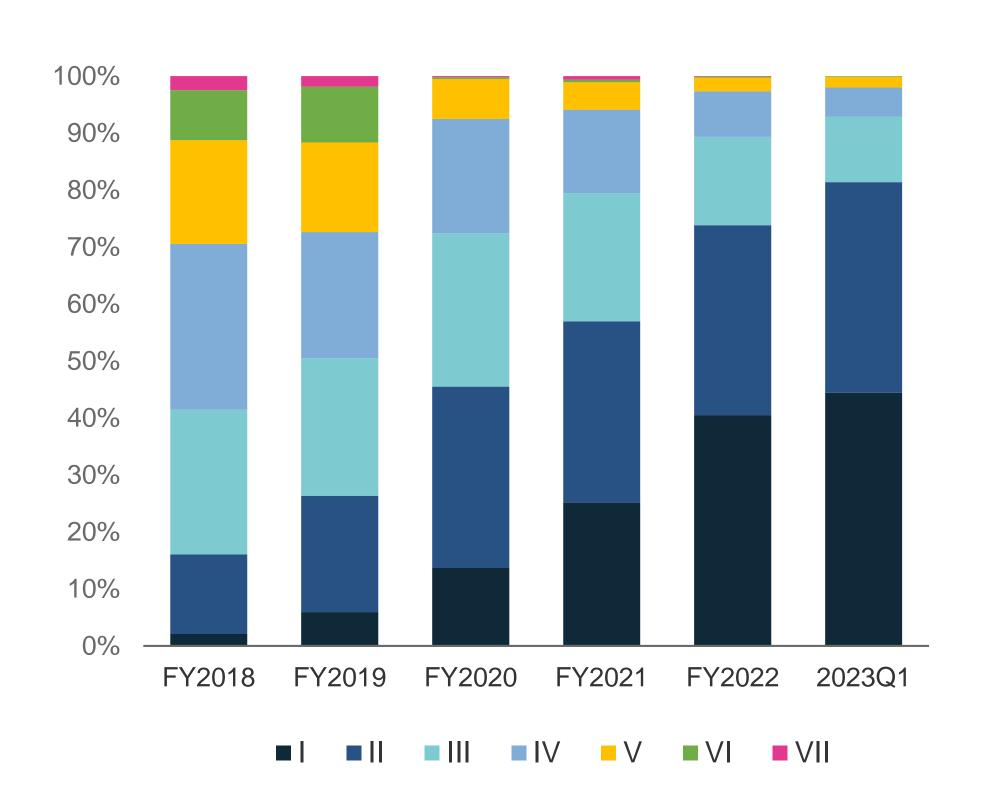
## Validated Improvement in Credit Performance

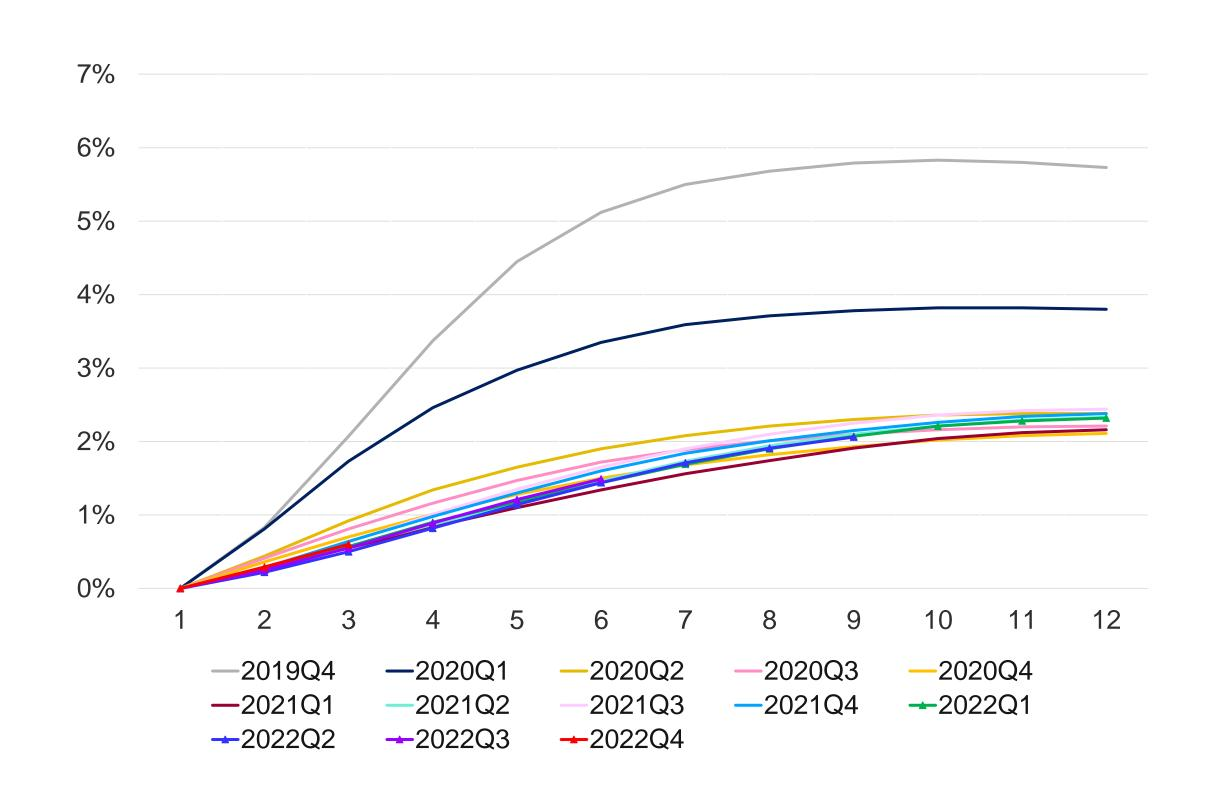


Proportion of Transaction Volume by Credit Rating<sup>(1)</sup>

### M1+ Delinquency Rates by Vintage<sup>(2)</sup>

### **Shift towards Better Quality Borrowers**





#### Note:

<sup>(1)</sup> Credit rating refers to Magic Mirror scores, with Level I representing the lowest risk and Level VII the highest.

<sup>(2)</sup> Data as of March 31, 2023. Represents the historical cumulative 30-day plus past due delinquency rates by loan origination vintage for all loan products in China's mainland. Vintage is defined as loans facilitated during a specified time period. Delinquency rate by vintage is defined as

<sup>(</sup>i) the total amount of principal for all loans in a vintage that become delinquent, less (ii) the total amount of recovered past due principal for all loans in the same vintage, and divided by (iii) the total amount of initial principal for all loans in such vintage.

## Digitization Technologies Enhances Innovation and Customer Experience



Intelligent Customer Recommendation

99% Success Rate in Loan Matching

**CRM System** 

Over 50% Manpower Efficiency Increased

**Smart Customer Service** 

**About 80%** of Customer Enquiries Solved by Al Customer Service

**Al Collection& Emotion Recognition** 

Over 95% Intention Recognized

**Effective Implementation** 

**Diversified Technologies** 

**Smart Operation Center** 

Al Center

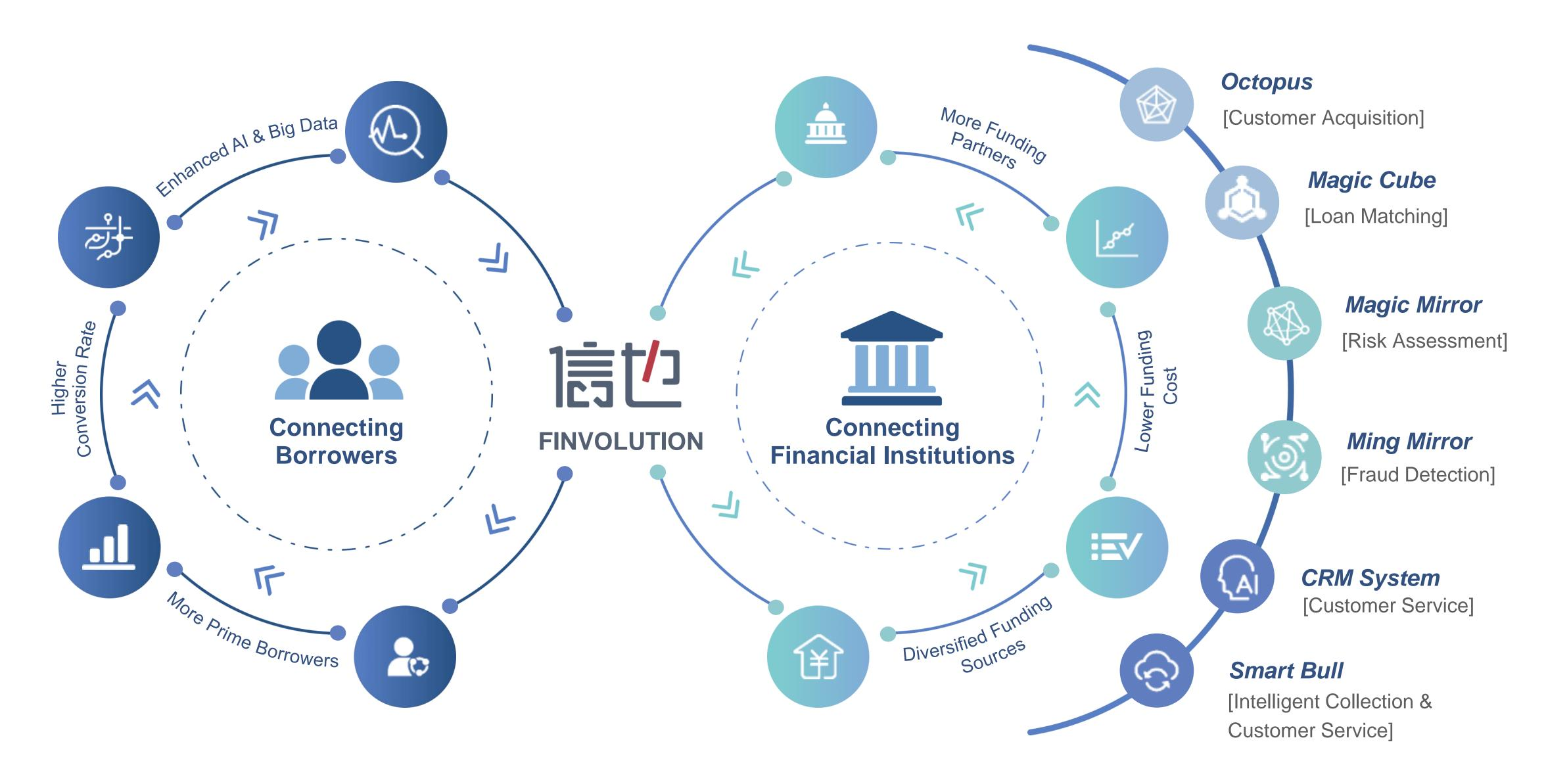
Global Business Center

**Comprehensive IT infrastructure** 

Platform Underpins innovation, Technological Capabilities Empower Business Rapid Growth



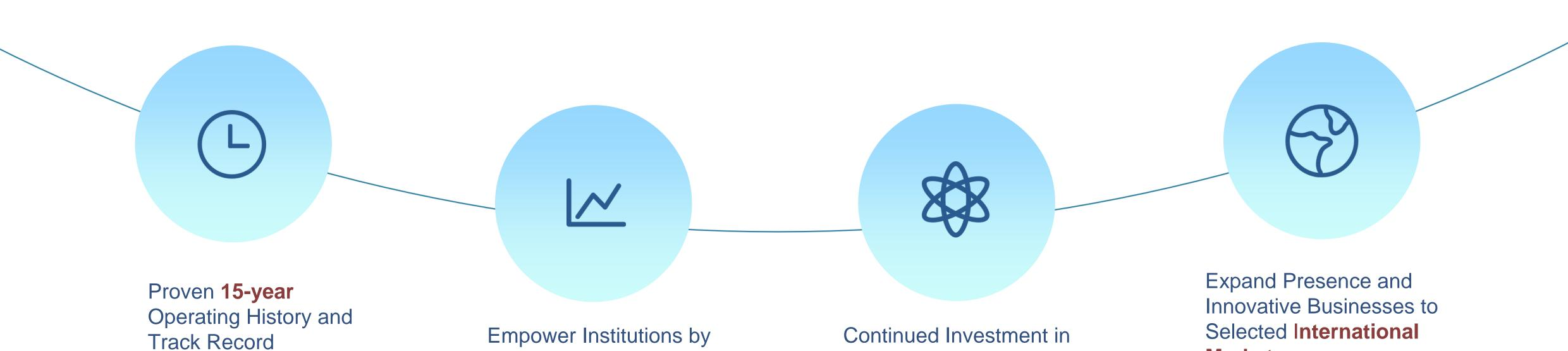
## Customer Experience Improvement Empowered by Technologies





## Proven Operating History with Competitive Advantage of Proprietary Technologies





Data, Technologies and

**Consumer Finance** 

Al to Drive **Digitization** of

Increasing Penetration into

**Consumer Finance** 

Efficiency

**Industry** and Improving

**Markets** 

## **Committed and Professional Management Team**





**Shaofeng GU** 

Chairman, **Chief Innovation Officer** Co-founder of FinVolution



Education:

-Shanghai Jiao Tong University



Honghui HU

Advisor to the Company Co-founder of FinVolution



Education:

-Shanghai Jiao Tong University -Fudan University



**Jun ZHANG** 

Advisor to the Company Co-founder of FinVolution





Education:

-Shanghai Jiao Tong University



**Tiezheng LI** 

Vice Chairman, President, Chief Executive Officer Co-founder of FinVolution



Education:

-Shanghai Jiao Tong University

-China Europe International **Business School** 



**Yuxiang WANG** 

Chief Operating Officer, Chief Technology Officer





**■**Education:

-Fudan University

-China Europe International **Business School** 



Jiayuan XU

Chief Financial Officer





Education:

-Shanghai Jiao Tong University

-China Europe International **Business School** 



## Solid Execution through Economic Cycles—Loan Balance by Region



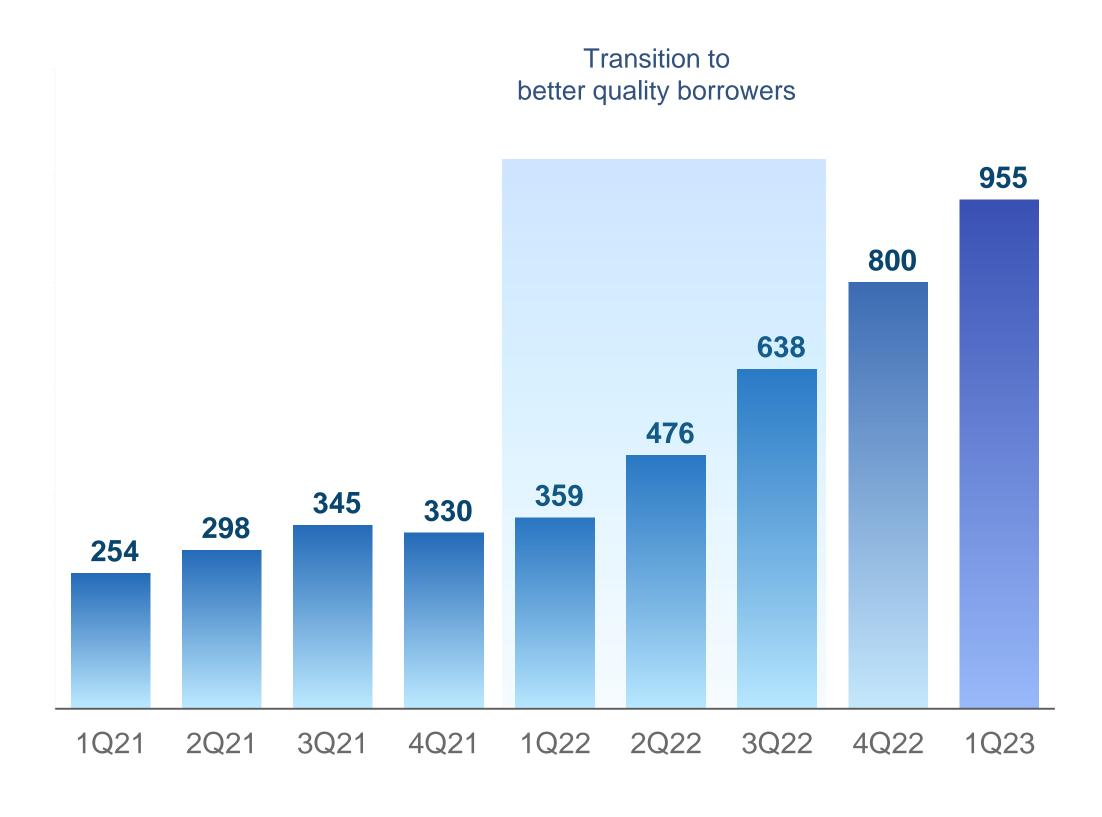
### Outstanding Loan Balance of China Business<sup>(1)</sup>

RMB billion

## 63.8 61.3 **59.6 55.9 53.4 50.0** 44.5 38.9 32.2 1Q21 2Q21 3Q21 4Q21 1Q22 2Q22 3Q22 4Q22 1Q23

### Outstanding Loan Balance of International Business<sup>(2)</sup>

RMB million



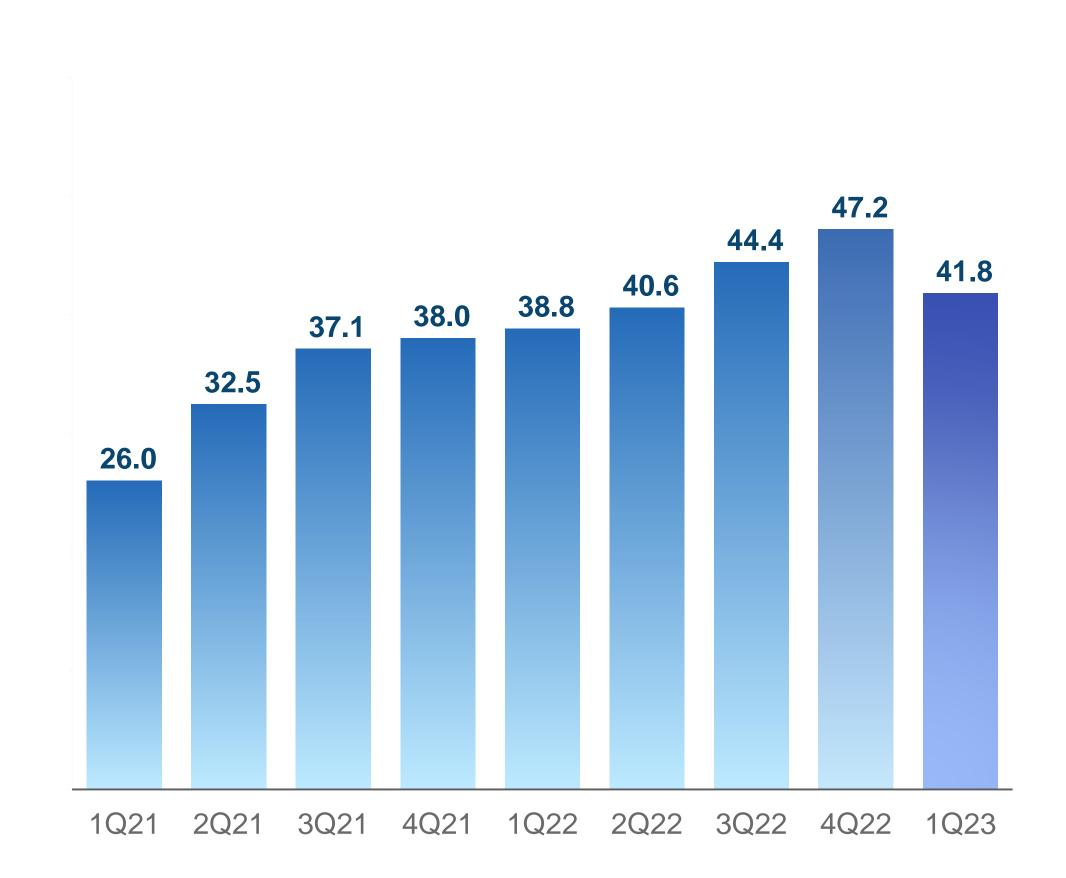
- (1) Outstanding loan balance of China business refers to the balance of outstanding loans delinquent within 180 days as of the end of each period in China market.
- (2) Outstanding loan balance of International business refers to the balance of outstanding loans delinquent within 30 days as of the end of each period in International markets.



## Solid Execution through Economic Cycles—Transaction Volume by Region

### **Transaction Volume in China Market** (1)

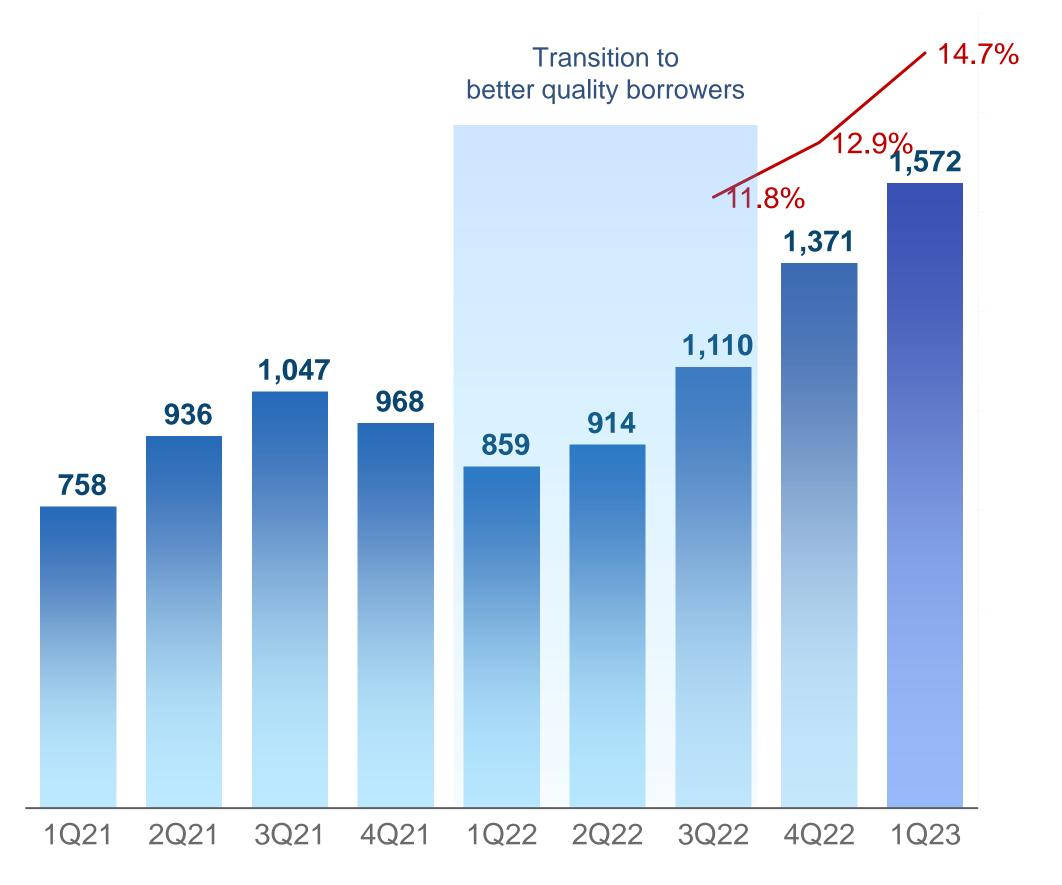
RMB billion



### (1) Transaction Volume refers to the loan amount facilitated during each period.

### **Transaction Volume in International Markets** (1)

RMB million —Revenue from International Markets as % of Total Revenue

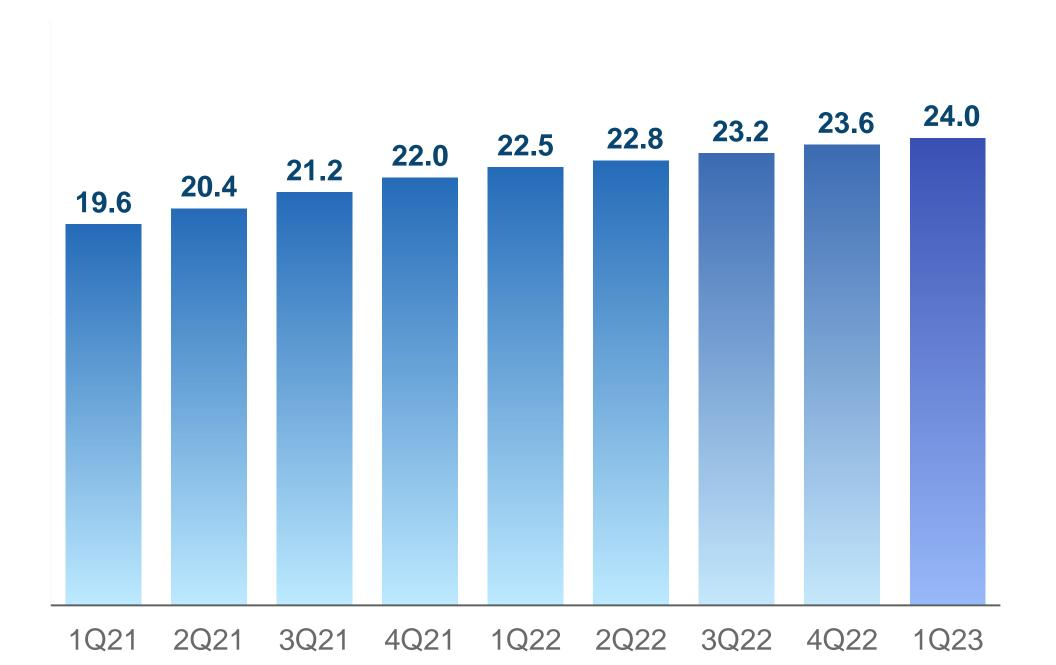


## High Quality Operational Results with Loyal User Base in China Market



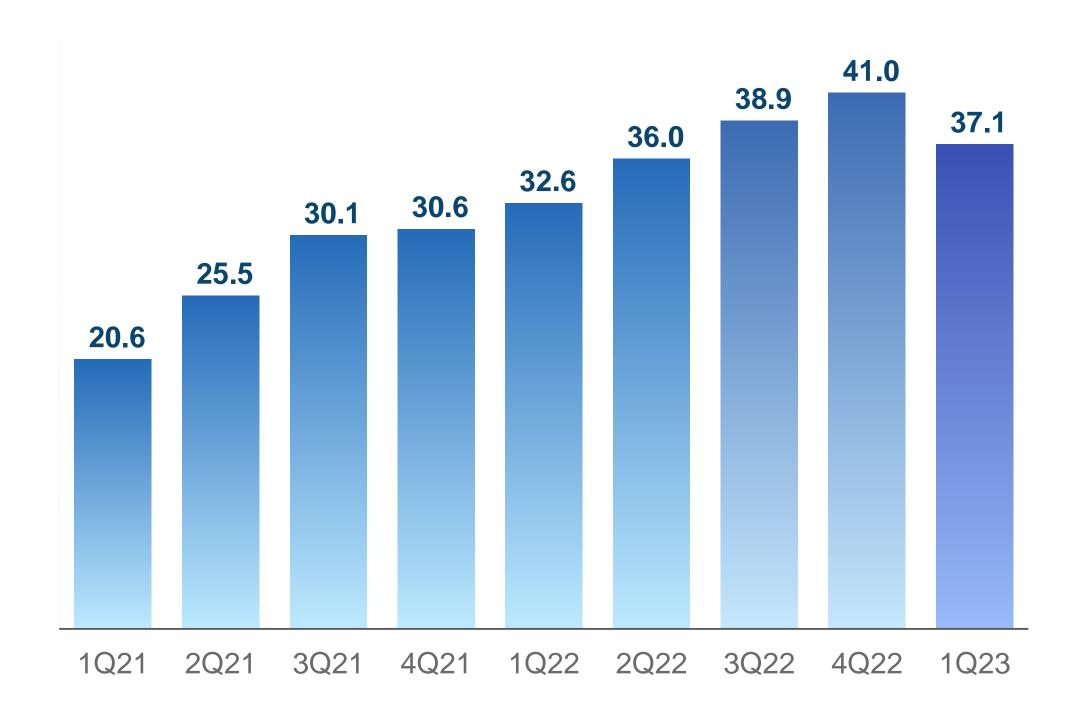
### **Cumulative Borrowers in China Market** (1)

Million



### **Transaction Volume from Repeat Borrowers** (2)

RMB billion

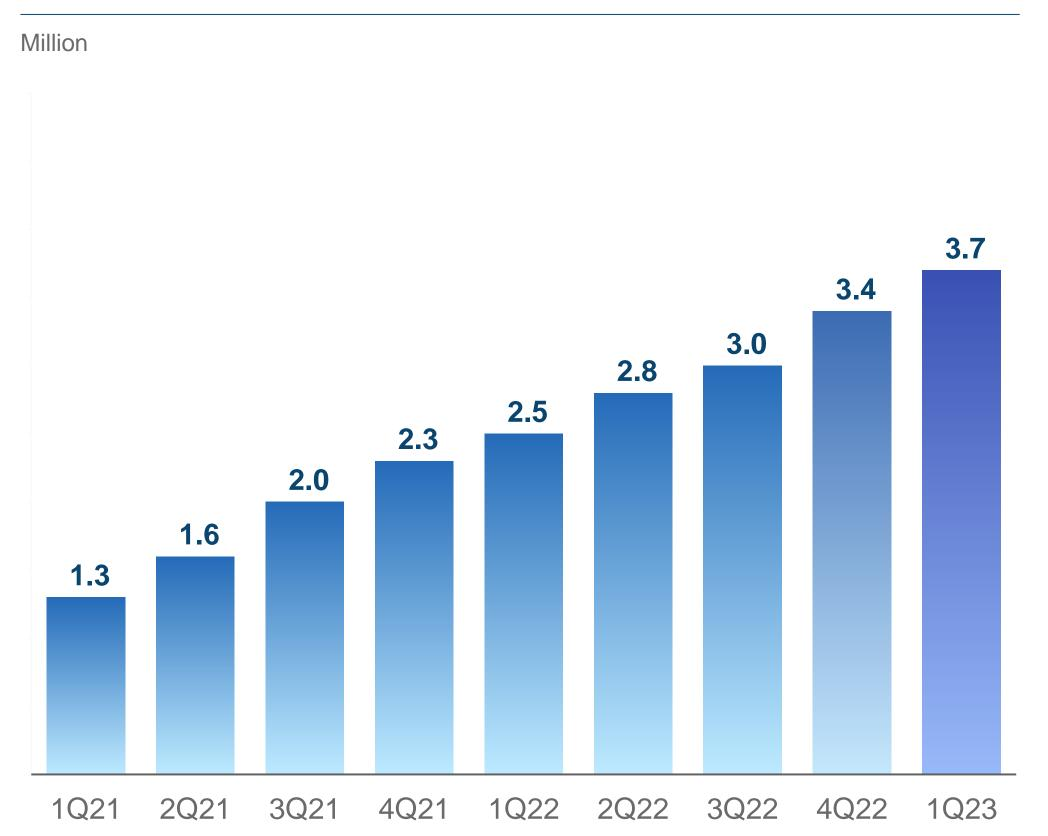


- (1) Represents the total number of borrowers whose transactions were facilitated on the Company's platforms in China market at least once by the end of each period.
- (2) Repeat borrowers are those who have successfully borrowed on our platforms in China market at least once before each period.

## **Expansion with Growing Presence in International Markets**



### **Cumulative Borrowers in International Markets** (1)



### **Transaction Volume from New Borrowers** (2)

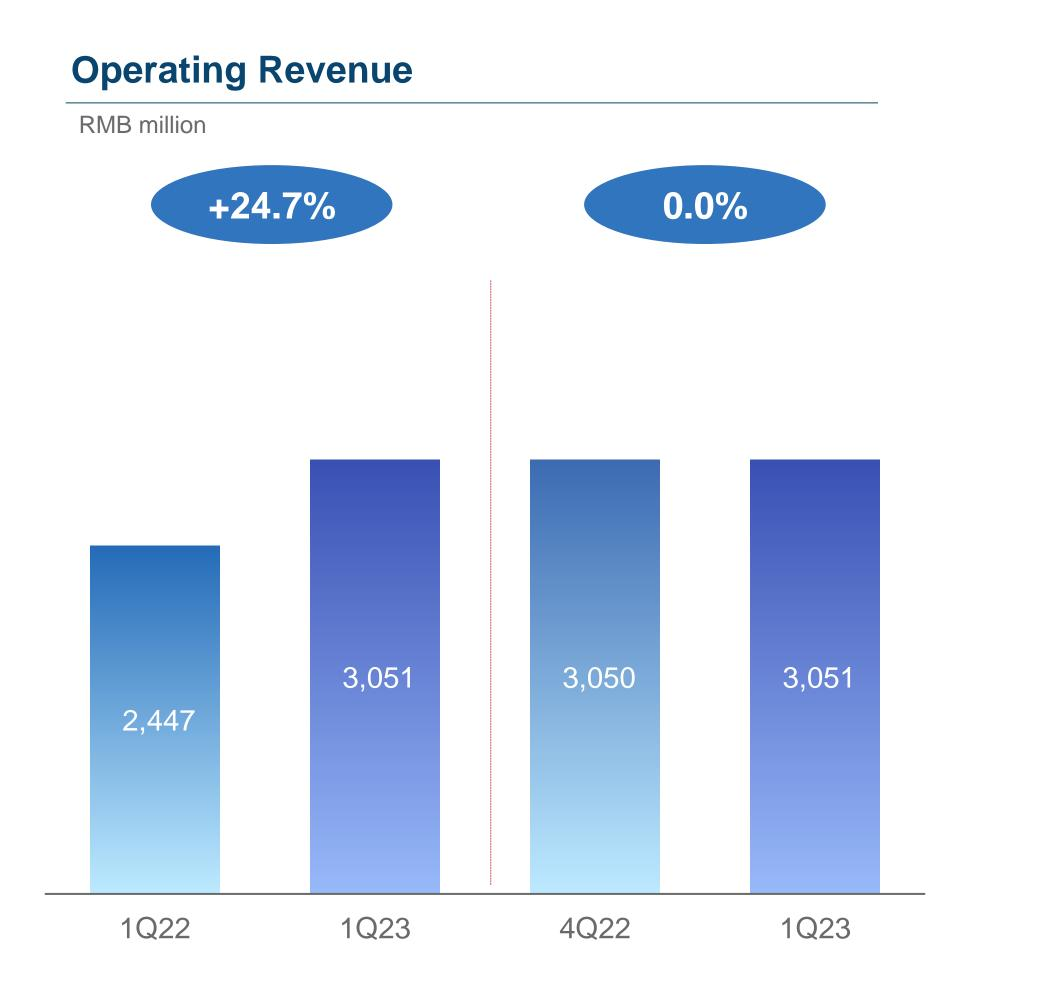


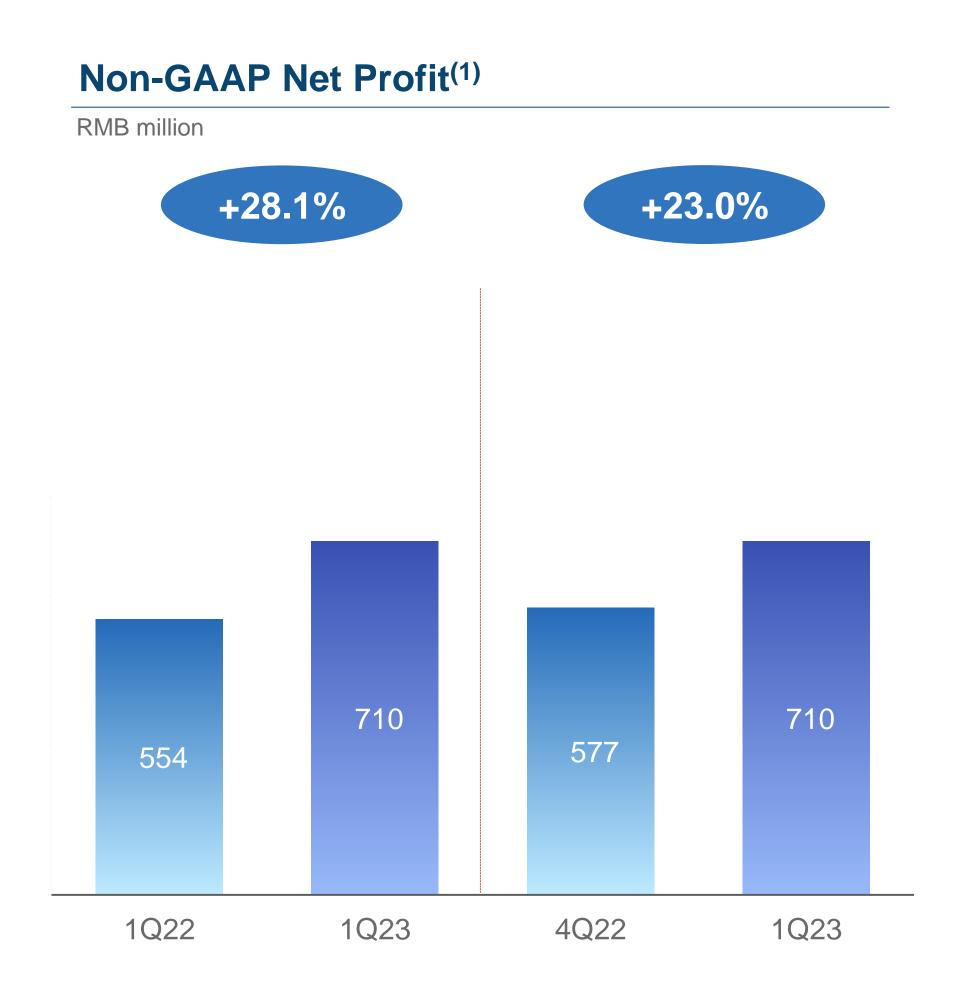


- (1) Represents the total number of borrowers whose transactions were facilitated on the Company's platforms in international market at least once by the end of each period.
- (2) New borrowers are those who have successfully borrowed for the first time on our platform during each period in international markets.









<sup>(1)</sup> Non-GAAP net profit for 1Q 2022, which mainly excludes share-based compensation expenses of RMB20.1 million. Non-GAAP net profit for 4Q 2022, which mainly excludes share-based compensation expenses of RMB21.0 million. Non-GAAP net profit for 1Q 2023, which mainly excludes share-based compensation expenses of RMB20.4 million.

## **Strong Balance Sheet and Capital Reserve**

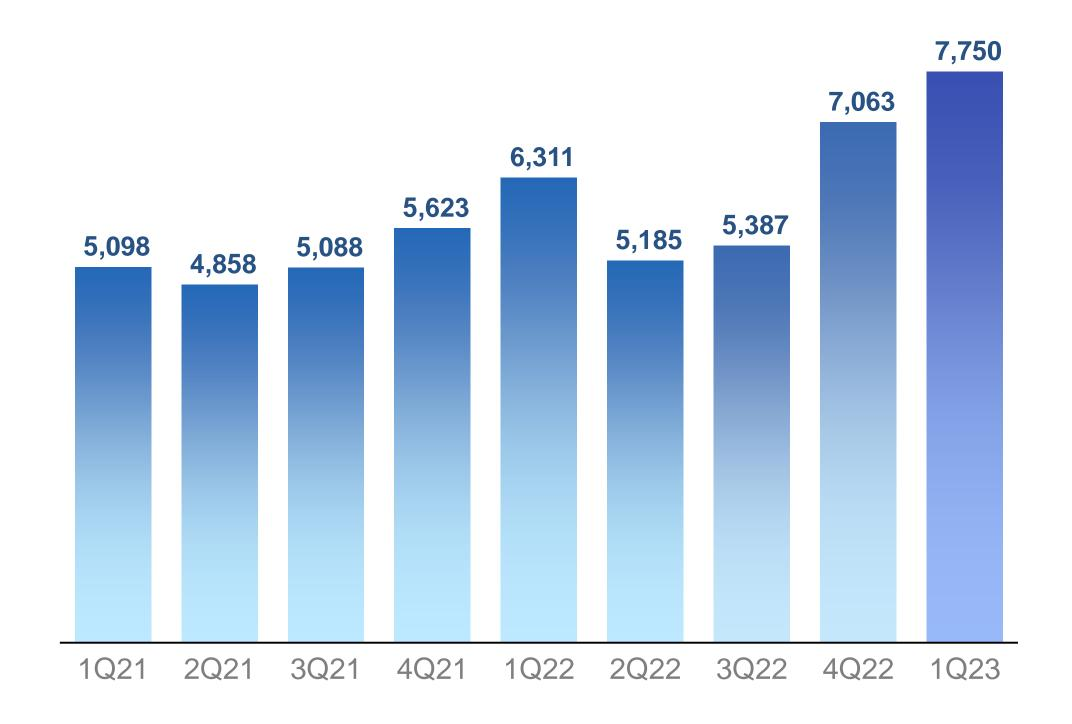


### Leverage Ratio<sup>(1)</sup>

### 

### **Short-term Liquidity**<sup>(2)</sup>

RMB million

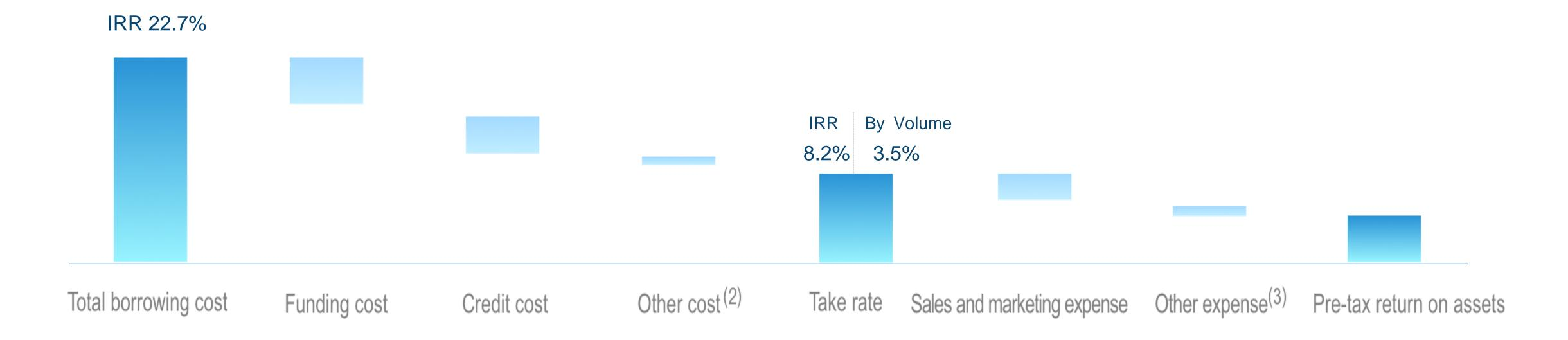


- (1) Leverage ratio = Risk-bearing outstanding loan balance / net assets
- (2) Short-term liquidity= Cash and cash equivalents + short-term investments.

## **Unit Economics**

### 1Q 2023<sup>(1)</sup>

RMB, per RMB100 loan facilitated



- (1) Calculated based on loans originated on our marketplace in China market in the three months ended Mar 31, 2023. For illustrative purpose.
- (2) Other cost: Prepayment and value-added tax etc.
- (3) Other expense: General and administration expense, research and development expense, etc.

## Value Returned to Shareholders Consistently

USD million	FY2018	FY2019	FY2020	FY2021	FY2022	FY2023 <sup>(1)</sup>	Cumulative Amount Since IPO <sup>(2)</sup>
Dividend per ADS (USD)	0.19	0.12	0.17	0.205	0.215		0.9
Shares repurchase amount	67.3	6.7	55.0	2.5	50.8	13.4	195.7
Total dividend amount	58.4	36.7	47.8	59.0	60.8		262.7
Total value returned to shareholders	125.7	43.4	102.8	61.5	111.6	13.4	458.4

<sup>(1)</sup> Figures as of March 31, 2023.(2) Company completed initial public offering with total net proceeds of approximately USD 252 million in November 2017.

